P.O. Box 60933 Fort Myers, FL 33906



P: 844.988.8244 www.swfrpc.org

#### IN PERSON COUNCIL MEETING AGENDA

November 18, 2021 9:00am – 11:00am

Estero Recreation Center 9200 Corkscrew Palms Blvd. Estero, FL 33928

\*There will be no virtual or call-in option for this meeting\*

#### Mission Statement:

To work together across neighboring communities to consistently protect and improve the unique and relatively unspoiled character of the physical, economic and social worlds we share...for the benefit of our future generations.

1	INVOCATION	ON	
2	PLEDGE O	F ALLEGIANCE	
3	ROLL CALL		
4	PUBLIC CO	MMENTS	
5	AGENDA		Page 1
6	MINUT	res	
	a)	Minutes of the September 16, 2021, Council Meeting	Page 12
	b)	Minutes of the September 24, 2021, Executive Committee Meeting	Page 19
7	FINAN	CIALS	
	a)	August – September 2021	Page 24
	b)	FY 20-21 Fiscal Year End Budget Amendment	Page 37
8	DIRECT	TOR'S REPORT	Page 42
	a)	New Revenues	
	b)	EDA CARES Act Economic Recovery	
	c)	Resiliency Strategy for Local Food Systems	
	d)	New Brownfield Grant to be Submitted	
	e)	Promise Zone Grants	Page 48
	f)	Issues of Focus for 2022 SWFRPC Quarterly Meetings	
	g)	Location of SWFRPC Quarterly Meetings	Page 55
	h)	FRCA October 2021 Report	Page 57
9			
	COMIV	IITTEE REPORTS	
<u> </u>	COMM a)	Executive Committee – Chair Don McCormick	

Two or more members of the Peace River Basin Management Advisory Committee and Charlotte Harbor National Estuary Program may be in attendance and may discuss matters that could come before the Peace River Basin Management Advisory Committee and Charlotte Harbor National Estuary Program, respectively, for consideration.

In accordance with the Americans with Disabilities Act (ADA), any person requiring special accommodations to participate in this meeting should contact the Southwest Florida Regional Planning Council 48 hours prior to the meeting by calling (239) 338-2550; if you are hearing or speech impaired call (800) 955-8770 Voice/(800) 955-8771 TDD.

P.O. Box 60933 Fort Myers, FL 33906



P: 844.988.8244 www.swfrpc.org

#### b) Quality of Life & Safety Committee - Chair Don McCormick

10	NEW BUSINESS
11	STATE AGENCIES COMMENTS/REPORTS
12	COUNCIL MEMBERS' COMMENTS
13	ADJOURN

# NEXT SWFRPC MEETING DATE: January 20, 2022

Two or more members of the Peace River Basin Management Advisory Committee and Charlotte Harbor National Estuary Program may be in attendance and may discuss matters that could come before the Peace River Basin Management Advisory Committee and Charlotte Harbor National Estuary Program, respectively, for consideration.

SOUTHWEST FLORIDA REGIONAL PLA	NNING COUNCIL MEMBERSHIP									
OFFICERS										
Mr. Donald McCormick, Chair	Councilman Fred Burson, Vice-Chair									
(Vacancy), Secretary	Councilman Jaha Cummings, Treasurer									
CHARLOTTE COUNTY COLLIER COUNTY										
Commissioner Joe Tiseo, Charlotte BCC	Commissioner Bill McDaniel, Collier BCC									
Commissioner Ken Doherty, Charlotte BCC	Commissioner Rick LoCastro, Collier BCC									
Councilman Jaha Cummings, City of Punta Gorda	(City of Naples Vacancy)									
Mr. Donald McCormick, Governor Appointee	(City of Marco Island Vacancy)									
Ms. Suzanne Graham, Governor Appointee	(Governor Appointee Vacancy)									
	(Governor Appointee Vacancy)									
GLADES COUNTY	HENDRY COUNTY									
Commissioner Donna Storter-Long, Glades BCC	Commissioner Emma Byrd, Hendry BCC									
(Glades BCC Vacancy)	Commissioner Mitchell Wills, Hendry BCC									
(City of Moore Haven Vacancy)	Vice-Mayor Greg Thompson, City of Clewiston									
Mr. Thomas Perry, Governor Appointee	(City of LaBelle Vacancy)									
	Mr. Mel Karau, Governor Appointee									
LEE COUNTY	SARASOTA COUNTY									
Commissioner Frank Mann, Lee BCC	Commissioner Ron Cutsinger, Sarasota BCC									
Commissioner Cecil Pendergrass, Lee BCC	(Sarasota BCC Vacancy)									
Councilman Fred Burson, City of Fort Myers	Vice-Mayor Erik Arroyo, City of Sarasota									
Mayor Ray Murphy, Town of Fort Myers Beach	Councilwoman Mitzie Fiedler, City of Venice									
Councilman Jesse Purdon, City of Bonita Springs	(Governor Appointee Vacancy)									
(Governor Appointee Vacancy)	(Governor Appointee Vacancy)									
(Governor Appointee Vacancy)										
EX-OFFICIO ME	MBERS									
Jon Iglehart, FDEP	Wayne Gaither, FDOT									
Phil Flood, SFWMD	Dennis Ragosta, SWFWMD									
STAFF										
Margaret Wuerstle, Exe	cutive Director									
Rebekah Ha	arp									
Katelyn Kub	asik									
Jim Burch	1									



Apalachee • Central Florida East Central Florida • North Central Florida Northeast Florida • South Florida • Southwest Florida Tampa Bay • Treasure Coast • West Florida • Withlacoochee

104 West Jefferson Street, Tallahassee, FL 32301-1713 • 850.224.3427

## Regional Planning Council Functions and Programs

March 4, 2011

- **Economic Development Districts:** Regional planning councils are designated as Economic Development Districts by the U. S. Economic Development Administration. From January 2003 to August 2010, the U. S. Economic Development Administration invested \$66 million in 60 projects in the State of Florida to create/retain 13,700 jobs and leverage \$1 billion in private capital investment. Regional planning councils provide technical support to businesses and economic developers to promote regional job creation strategies.
- Emergency Preparedness and Statewide Regional Evacuation: Regional planning councils have special expertise in emergency planning and were the first in the nation to prepare a Statewide Regional Evacuation Study using a uniform report format and transportation evacuation modeling program. Regional planning councils have been preparing regional evacuation plans since 1981. Products in addition to evacuation studies include Post Disaster Redevelopment Plans, Hazard Mitigation Plans, Continuity of Operations Plans and Business Disaster Planning Kits.
- Local Emergency Planning: Local Emergency Planning Committees are staffed by regional planning councils and provide a direct relationship between the State and local businesses. Regional planning councils provide thousands of hours of training to local first responders annually. Local businesses have developed a trusted working relationship with regional planning council staff.
- Homeland Security: Regional planning council staff is a source of low cost, high quality planning and training experts that support counties and State agencies when developing a training course or exercise. Regional planning councils provide cost effective training to first responders, both public and private, in the areas of Hazardous Materials, Hazardous Waste, Incident Command, Disaster Response, Pre- and Post-Disaster Planning, Continuity of Operations and Governance. Several regional planning councils house Regional Domestic Security Task Force planners.
- **Multipurpose Regional Organizations:** Regional planning councils are Florida's only multipurpose regional entities that plan for and coordinate intergovernmental solutions on multi-jurisdictional issues, support regional economic development and provide assistance to local governments.
- **Problem Solving Forum:** Issues of major importance are often the subject of regional planning council-sponsored workshops. Regional planning councils have convened regional summits and workshops on issues such as workforce housing, response to hurricanes, visioning and job creation.
- Implementation of Community Planning: Regional planning councils develop and maintain Strategic Regional Policy Plans to guide growth and development focusing on economic development, emergency preparedness, transportation, affordable housing and resources of regional significance. In addition, regional planning councils provide coordination and review of various programs such as Local Government Comprehensive Plans, Developments of Regional Impact and Power Plant Ten-year Siting Plans. Regional planning council reviewers have the local knowledge to conduct reviews efficiently and provide State agencies reliable local insight.

- Local Government Assistance: Regional planning councils are also a significant source of cost effective, high quality planning experts for communities, providing technical assistance in areas such as: grant writing, mapping, community planning, plan review, procurement, dispute resolution, economic development, marketing, statistical analysis, and information technology. Several regional planning councils provide staff for transportation planning organizations, natural resource planning and emergency preparedness planning.
- **Return on Investment:** Every dollar invested by the State through annual appropriation in regional planning councils generates 11 dollars in local, federal and private direct investment to meet regional needs.
- Quality Communities Generate Economic Development: Businesses and individuals choose locations based on the quality of life they offer. Regional planning councils help regions compete nationally and globally for investment and skilled personnel.
- Multidisciplinary Viewpoint: Regional planning councils provide a comprehensive, multidisciplinary view of issues and a forum to address regional issues cooperatively. Potential impacts on the community from development activities are vetted to achieve win-win solutions as council members represent business, government and citizen interests.
- **Coordinators and Conveners:** Regional planning councils provide a forum for regional collaboration to solve problems and reduce costly inter-jurisdictional disputes.
- **Federal Consistency Review:** Regional planning councils provide required Federal Consistency Review, ensuring access to hundreds of millions of federal infrastructure and economic development investment dollars annually.
- **Economies of Scale:** Regional planning councils provide a cost-effective source of technical assistance to local governments, small businesses and non-profits.
- **Regional Approach:** Cost savings are realized in transportation, land use and infrastructure when addressed regionally. A regional approach promotes vibrant economies while reducing unproductive competition among local communities.
- **Sustainable Communities:** Federal funding is targeted to regions that can demonstrate they have a strong framework for regional cooperation.
- **Economic Data and Analysis:** Regional planning councils are equipped with state of the art econometric software and have the ability to provide objective economic analysis on policy and investment decisions.
- Small Quantity Hazardous Waste Generators: The Small Quantity Generator program ensures the proper handling and disposal of hazardous waste generated at the county level. Often smaller counties cannot afford to maintain a program without imposing large fees on local businesses. Many counties have lowered or eliminated fees, because regional planning council programs realize economies of scale, provide businesses a local contact regarding compliance questions and assistance and provide training and information regarding management of hazardous waste.
- Regional Visioning and Strategic Planning: Regional planning councils are conveners of regional visions that link economic development, infrastructure, environment, land use and transportation into long term investment plans. Strategic planning for communities and organizations defines actions critical to successful change and resource investments.
- **Geographic Information Systems and Data Clearinghouse:** Regional planning councils are leaders in geographic information systems mapping and data support systems. Many local governments rely on regional planning councils for these services.

# SOUTHWEST FLORIDA REGIONAL PLANNING COUNCIL (SWFRPC) ACRONYMS

- ABM Agency for Bay Management Estero Bay Agency on Bay Management
- ADA Application for Development Approval
- ADA Americans with Disabilities Act
- AMDA -Application for Master Development Approval
- BEBR Bureau of Economic Business and Research at the University of Florida
- BLID Binding Letter of DRI Status
- BLIM Binding Letter of Modification to a DRI with Vested Rights
- BLIVR -Binding Letter of Vested Rights Status
- BPCC -Bicycle/Pedestrian Coordinating Committee
- CAC Citizens Advisory Committee
- CAO City/County Administrator Officers
- CDBG Community Development Block Grant
- CDC Certified Development Corporation (a.k.a. RDC)
- CEDS Comprehensive Economic Development Strategy (a.k.a. OEDP)
- CHNEP Charlotte Harbor National Estuary Program
- **CTC Community Transportation Coordinator**
- CTD Commission for the Transportation Disadvantaged
- CUTR Center for Urban Transportation Research
- **DEO Department of Economic Opportunity**
- **DEP Department of Environmental Protection**

DO - Development Order

DOPA - Designated Official Planning Agency (i.e. MPO, RPC, County, etc.)

EDA - Economic Development Administration

**EDC - Economic Development Coalition** 

**EDD - Economic Development District** 

EPA – Environmental Protection Agency

FAC - Florida Association of Counties

**FACTS - Florida Association of CTCs** 

FAR - Florida Administrative Register (formerly Florida Administrative Weekly)

FCTS - Florida Coordinated Transportation System

FDC&F -Florida Department of Children and Families (a.k.a. HRS)

FDEA - Florida Department of Elder Affairs

FDLES - Florida Department of Labor and Employment Security

FDOT - Florida Department of Transportation

FHREDI - Florida Heartland Rural Economic Development Initiative

FIAM – Fiscal Impact Analysis Model

FLC - Florida League of Cities

FQD - Florida Quality Development

FRCA -Florida Regional Planning Councils Association

FTA - Florida Transit Association

IC&R - Intergovernmental Coordination and Review

IFAS - Institute of Food and Agricultural Sciences at the University of Florida

JLCB - Joint Local Coordinating Boards of Glades & Hendry Counties

JPA - Joint Participation Agreement

JSA - Joint Service Area of Glades & Hendry Counties

LCB - Local Coordinating Board for the Transportation Disadvantaged

LEPC - Local Emergency Planning Committee

MOA - Memorandum of Agreement

MPO - Metropolitan Planning Organization

MPOAC - Metropolitan Planning Organization Advisory Council

MPOCAC - Metropolitan Planning Organization Citizens Advisory Committee

MPOTAC - Metropolitan Planning Organization Technical Advisory Committee

NADO – National Association of Development Organizations

NARC -National Association of Regional Councils

NOPC -Notice of Proposed Change

OEDP - Overall Economic Development Program

PDA - Preliminary Development Agreement

REMI – Regional Economic Modeling Incorporated

RFB - Request for Bids

RFI – Request for Invitation

RFP - Request for Proposals

RPC - Regional Planning Council

SHIP -State Housing Initiatives Partnership

SRPP – Strategic Regional Policy Plan

TAC - Technical Advisory Committee

TDC - Transportation Disadvantaged Commission (a.k.a. CTD)

TDPN - Transportation Disadvantaged Planners Network

TDSP - Transportation Disadvantaged Service Plan

USDA - US Department of Agriculture

WMD - Water Management District (SFWMD and SWFWMD)

Agenda
Item

6

Minutes

5

6

\_\_\_\_\_Agenda
Item

6a

Minutes of the September 16, 2021 Council Meeting

6a

**6**a

# MINUTES OF THE SOUTHWEST FLORIDA REGIONAL PLANNING COUNCIL SEPTEMBER 16, 2021, MEETING

The meeting of the Southwest Florida Regional Planning Council was held on September 16, 2021, virtually via Zoom. Governor Appointee and past Chairman, Mr. Tommy Perry called the meeting to order at 9:04AM. Ms. Margaret Wuerstle conducted the roll call and announced that a quorum was **not** present.

#### **MEMBERS PRESENT**

**Charlotte County:** Councilman Jaha Cummings, Commissioner Ken Doherty, Commissioner

Joe Tiseo

**Collier County:** None

**Glades County:** Mr. Thomas Perry

**Hendry County:** Commissioner Emma Byrd, Mr. Mel Karau, Commissioner Mitchell Wills

**Lee County:** Commissioner Frank Mann, Commissioner Cecil Pendergrass, Councilman

Fred Burson

Sarasota County: None

**Ex-Officio:** Mr. Phil Flood–SFWMD, Mr. Jon Iglehart-FDEP

#### **MEMBERS ABSENT**

**Charlotte County:** Ms. Suzanne Graham, Mr. Donald McCormick

<u>Collier County:</u> Commissioner Bill McDaniel, Commissioner Rick LoCastro

**Glades County:** Commissioner Donna Storter-Long

**Hendry County:** Vice-Mayor Greg Thompson

<u>Lee County:</u> Vice- Mayor Ray Murphy, Councilman Jesse Purdon

Sarasota County: Vice-Mayor Erik Arroyo, Commissioner Ron Cutsinger, Councilwoman

Mitzie Fiedler

**Ex-Officio:** Mr. Dennis Ragosta-SWFWMD, Mr. Wayne Gaither-FDOT

## AGENDA ITEM #9 DIRECTOR'S REPORT

## AGENDA ITEM #9(b) UPDATE ON RESILIENCY STRATEGY FOOD SYSTEMS

Due to a lack of quorum the meeting started with agenda item 9(b). Ms. Wuerstle explained that last year the RPC applied for the CDBG-MIT grant for a Resiliency Strategy for Local Food Systems and was awarded the grant in January but just recently received the contract so the work will begin on this project within the next two weeks. This project includes 7 counties, the 6 of SWFL as well as Manatee County who asked to be involved in looking at local food systems. Part of this grant is looking for a National Consultant to guide this project. Ms. Wuerstle has prepared a Requests for Proposals, and it will be released shortly so that the RPC can get the consultant on board. The RPC is working through IFAS offices in each of the counties with this project, as well as the Food Policy Council. Ms. Wuerstle added that she will keep the board update as the RPC moves forward with this study. This grant is a \$350,000 grant for a two-year project.

Ms. Wuerstle added that last year the RPC received a grant called Healthy Cities, Healthy Counties. The purpose of this grant was to form a Food Policy Council in the SWFL region starting with Collier County. Ms. Asmaa Odeh was hired through this grant to work with the Blue Zones in Collier County to set up the Food Policy Council.

## AGENDA ITEM #9(c) UPDATE ON COLLIER COUNTY FOOD POLICY COUNCIL

Ms. Asmaa Odeh gave an update on the Food Policy Council. Ms. Odeh shared that some goals of the Food Policy Council include building local engagement and support as an effective body on policy and systems changes. Another goal is to support the resiliency ultimately of a supply chain for local growers. She explained that from January to July of 2021 the Food Policy Council prepared an interim report. She added that the Collier County Public School System was able to provide 59,572 meals to children 18 years old and under. The Food Policy Council also partnered with The Means Database, a food safety and food recovery nonprofit that assists with restaurants that has food leftover to try and eliminate food waste and reroute it to organizations through the Good Samaritan Act. Within 6 months they were able to recover 24,500 pounds of wholesome food that would've otherwise been thrown away to assist local nonprofits in Collier County to help those that are food insecure. As of today, the Food Policy Council has helped to save around 40,000 pounds of food in Collier County alone.

## AGENDA ITEM #9(d) UPDATE ON EDA CARES ACT COVID 19 ECONOMIC RECOVERY

Mr. Jim Burch explained that while working on this program one of the first things done was the field survey to try and grasp what local businesses are struggling with most and have the most

need for. Mr. Burch stated that the one thing that stood out the most was the people who felt like they have been left behind. He added that the RPC has been working on ideas as to what's happening, why its happening and what can be done to make things better. A wealth of information has been dispersed to individuals and small businesses including information on the Payroll Protection Plan (PPP) as well as information on how these small businesses can apply for loans through the CARES Act. The goal of this project is to find ways to help make our economy more resilient than it has been in the past.

Ms. Wuerstle added that one of the issues that the RPC will be bringing up to the board once there is a quorum is a request to create a resiliency coalition to work on a resiliency plan to address some of the issue that are present in SWFL.

## AGENDA ITEM #9(f) GRANTS UPDATE- INFORMATION ONLY

Ms. Wuerstle mentioned that there is a great deal of funding available through the American Rescue Plan as well as the second round of the CDBG Mitigation Infrastructure which closes September 17th at 5pm. She went on to say that the RPC submitted a \$16 million request for the City of Clewiston. One request was for \$14 million to upgrade and expand their sewage treatment plant and a \$2 million request to replace electrical distribution lines and transmission lines. Ms. Wuerstle added that the RPC is also working with Tracy Whirls to submit an application to the Build Back Better Regional Challenge program through EDA. Phase I of the project will be a \$500,000 planning grant. EDA will pick from the Phase I awardees to implement their plans, which can be another \$25-75 million. The SWFRPC project is to Develop an Inland Port System in Rural Southern Florida. These are huge programs and everyone in the state is working to get their applications in, Central and South Florida RPCs are also applying for this funding source.

## AGENDA ITEM #9(a) MEETING SCHEDULE DISCUSSION

Ms. Wuerstle presented the 21-22 SWFRPC meeting schedule. She stated that two years ago the SWFRPC board approved quarterly meetings and in November a workshop would be held at the meeting to determine what issues should be of focus and what speakers would be good to hear from at each meeting. Ms. Wuerstle asked if the board would still like to have a workshop in November to determine items to be addressed for the 2022 year. Vice-Chair Mr. Tommy Perry stated that he believed it would be a good idea to have the workshop in November so that there is a direction to move forward in together. There were no objections to moving forward with the schedule as presented. It was established that the next meeting would be inperson. Mr. Perry went on to add that one of the benefits of the RPC is bringing a diverse group of representatives from a number of counties together where items of mutual interest can be discussed, having an in-person meeting better fosters that conversation.

#### **AGENDA ITEM #8**

# UPDATES AGENDA ITEM #8(a) BABCOCK RANCH COMMUNITY MASTER DEVELOPMENT ORDER AMENDMENT REVIEW

Mr. Dan Trescott explained that at the June 17<sup>th</sup> meeting the Council recommended conditional approval of the Development Order Amendment. In July 2021, the Charlotte County Board of County Commissioners approved the Development Order Amendment. A copy of the development order was rendered to the SWFRPC on July 30, 2021. Staff review of the attached development orders finds that it is consistent with all regional issues and recommendations identified within the Council's recommendations. Mr. Trescott presented a slideshow of visuals of the Babcock Ranch Project.

A quorum was still not present at this time, so voting did not take place.

## AGENDA ITEM #8(b) BABCOCK RANCH INCREMENT II DEVELOPMENT ORDER REVIEW

Mr. Dan Trescott explained that this second increment was also reviewed by the Council on June 17, 2021 and recommended conditional approval of the assessment report. The regional issues are wildlife mitigation, wetland impact mitigation, stormwater management and floodplains and transportation mitigation. On July 27, 2021, the Board of Charlotte County Commissioners approved the Babcock Ranch Increment II Development Order.

There were no questions or comments from the Council concerning the Incremental Development. Mr. Perry stated that an Executive Board Meeting will be scheduled to take action on all voting items.

## AGENDA ITEM #7 FINANCIALS

## AGENDA ITEM #7(a) MAY- JULY 2021 FINANCIALS

Ms. Wuerstle explained the RPC's financials were in the red \$62,000 in May, in June there was improvement, and the budget was \$52,000 in the red, and at the end of July \$39,000 in the red. This trend is the same as it was the previous year. The RPC anticipates that we will break even this year or end the year with a small surplus. Ms. Wuerstle added that at the next meeting there will be a report for the August 2021 and September 2021 financials.

Ms. Wuerstle pointed out that the assessments collected by the SWFRPC are somewhere around the \$40,000 range and all the work that the RPC is doing is completely grant funded.

Mr. Jim Burch thanked Ms. Wuerstle and her staff for the grant money accumulated and services provided to the region. He stated that the hard work of Ms. Wuerstle and her staff

should not go unnoticed. With the overall budget of the RPC being almost a million dollars and the assessments only counting for \$39,000 of that, the RPC has been working tirelessly to secure funding from other sources like grants.

## AGENDA ITEM #11 NEW BUSINESS

Ms. Wuerstle stated that the New Business Items that she wanted to discuss were the Resiliency Coalition and the November RPC meeting, which were already discussed. Until there is a quorum there can be no voting or approval of these items.

## AGENDA ITEM #12 STATE AGENCIES COMMENTS/REPORTS

Jon Iglehart of FDEP stated that the Wetlands Permitting Program in the last 365 days, there was a little over 10,000 permits in the SWFL region and that is 46% of all the permits issued in the State of Florida.

Phil Flood of SFWMD gave an update on Everglades Restoration. He stated that there has been a lot of great work going on with great success. In July, the Kissimmee River Restoration was completed. In addition to providing Habitat Restoration North of Lake Okeechobee by substantial water storage it also improving the quality of water to Lake Okeechobee. Also completed was a major pump station for the storm water treatment area North of Lake Okeechobee as well, improving the quality of water entering Lake Okeechobee. initiated was Construction was initiated on a series of ocular storage located on the Kissimmee River in Glades County. These wells capture the surplus water coming down the Kissimmee River and store that water underground to prevent it from entering Lake Okeechobee, which helps to limit Lake discharges. During dry season, the water is pumped back out into the system.

Mr. Flood added that the work on the c43 reservoir is continuing to move forward without issues. There are around 250 people working on site each day and the work will continue through December 2022.

## AGENDA ITEM #13 COUNCIL MEMBERS' COMMENTS

There were none.

#### AGENDA ITEM #16 ADJOURN

The next meeting will be on November 18, 2021, in person. The meeting adjourned at 9:50 a.m.

Don McCormick, Chairman	 

The meeting was duly advertised in the September 9, 2021 issue of the FLORIDA ADMINISTRATIVE REGISTER, Volume 47, Number 175.

\_\_\_\_\_Agenda
Item

6b

Minutes of the September 24, 2021 Executive Committee Meeting

6b

6b

# MINUTES OF THE SOUTHWEST FLORIDA REGIONAL PLANNING COUNCIL EXECUTIVE BOARD SEPTEMBER 24, 2021, MEETING

The meeting of the Southwest Florida Regional Planning Council Executive Board was held on September 24, 2021, virtually via Zoom. Governor Appointee and Council Chair, Mr. Don McCormick called the meeting to order at 1:00PM. This meeting was held in order to approve the items of the September 16, 2021, SWFRPC Council Meeting agenda that could not be voted on at the meeting due to lack of quorum.

#### **MEMBERS PRESENT**

Councilman Fred Burson Councilman Jaha Cummings Mr. Don McCormick Mr. Tommy Perry

#### **OTHERS PRESENT**

Ms. Margaret Wuerstle Ms. Rebekah Harp Mr. Dan Trescott

## AGENDA ITEM #6 MINUTES OF THE JUNE 24, 2021, EXECUTIVE COMMITTEE MEETING

Councilman Burson offered a motion to accept the minutes of the June 24, 2021, Executive Committee meeting as presented. Councilmember Cummings seconded the motion to accept the minutes. The action was approved unanimously.

## AGENDA ITEM #7 FINANCIALS

## AGENDA ITEM #7(a) MAY-JULY 2021 FINANCIALS

Ms. Wuerstle explained that the financials show that the RPC was in the red about \$62,000 in May. The month of June shows \$52,000 in the red and July was \$39,000 in the red. The amount in the negative is decreasing each month, following the typical pattern that has been experienced with the RPC financials over the previous year. It is anticipated that the RPC will end the year breaking even or with a very small surplus.

Mr. Tommy Perry offered a motion to approve the May- July 2021 financials. Councilman Burson seconded the motion for approval of the May- July 2021 financials. The action was approved unanimously.

#### AGENDA ITEM #8 UPDATES

## AGENDA ITEM #8(a) BABCOCK RANCH COMMUNITY MASTER DEVELOPMENT ORDER AMENDMENT REVIEW

&

## #8(b) BABCOCK RANCH INCREMENT II DEVELOPMENT ORDER REVIEW

Mr. Daniel Trescott presented the Master Development order at the Council meeting held the previous week. Due to lack of quorum the items could not be voted on. Mr. Trescott explained that an approval is needed for the Babcock Ranch Community Master Development Order Amendment as well as the for Babcock Ranch Community Increment II Development Order Review which was presented to the council back in June 2021. Ms. Wuerstle stated that she had spoken with both Commissioner Mann and Commissioner Pendergrass of Lee County on these items and both stated that initially they had some concerns however this has turned out to be a good development and they no longer have concerns.

Councilman Burson offered a motion to accept the proposed recommendations for the Babcock Ranch Community Master Development Order Review. Councilmember Cummings seconded the motion to accept these recommendations. The action was approved unanimously.

Councilman Burson offered a motion to accept the proposed recommendations for the Babcock Ranch Increment II Development Order Review. Mr. Tommy Perry seconded the motion to accept these recommendations. The action was approved unanimously.

#### **IC&R Council 2021**

Ms. Wuerstle explained that there have only been 2 IC&Rs submitted for the year, the latest coordinated review submitted to the RPC was from Lee County for a grant for vehicle replacement. This review was found to be regionally significant and consistent.

Mr. Tommy Perry offered a motion to accept the Lee County Transit IC&R. Councilmember Cummings seconded the motion for acceptance of the IC&R. The action was approved unanimously.

## AGENDA ITEM #9(d) EDA CARES ACT COVID 19 ECONOMIC RECOVERY

Ms. Wuerstle explained that last year the RPC received an EDA grant for Economic Recovery though the CARES Act. She went on to say that the RPC is working to put together a Resiliency Coalition for the Southwest Florida Region. Many of the other RPC's have established Coalitions already that are working to identify ways that can help there be a full recovery in Florida. Ms. Wuerstle stated that the SWFRPC would like to start talking with agencies and individuals about being a member of this Coalition for the Southwest Florida region so that we can participate with the other RPCs in their projects and programs going forward. She asked for an endorsement for a Regional Resiliency Coalition for the six counties in Southwest Florida.

Councilman Burson made a motion to endorse the proposed establishment of a Regional Resiliency Coalition for the six counties of Southwest Florida. Councilmember Cummings seconded the motion to endorse the proposed establishment of a Regional Resiliency Coalition. The motion passed unanimously.

Ms. Wuerstle brought to the Executive Board's attention that there is currently a vacancy on the Executive Committee for a Secretary. She asked if there was any objection to her approaching Rick LoCastro of Collier County to see if he would be interested in filling the seat or if there were any other recommendations on someone to fill the seat. There were no objections. Ms. Wuerstle plans to contact him to see if he is interested in filling the seat.

Ms. Wuerstle went on to discuss the November Council Meeting, which will be an in-person meeting and workshop to set the agenda schedule for the upcoming year, location TBD. Ms. Wuerstle will be contacting the Fort Myers Library Downtown or the Collaboratory.

## AGENDA ITEM #13 COUNCIL MEMBERS' COMMENTS

There	were	nο	comm	ents.
111010	VVCIC	110	COILLI	CIICS.

#### AGENDA ITEM #14 ADJOURN

The meeting adjourned at 1:11 p.m.	
Don McCormick, Chairman	

The meeting was duly advertised in the September 20, 2021, issue of the FLORIDA ADMINISTRATIVE REGISTER, Volume 47, Number 182.

Agenda
Item

7

Financials

7

7

\_\_\_\_\_Agenda
Item

7a

August-September 2021 Financials

7a

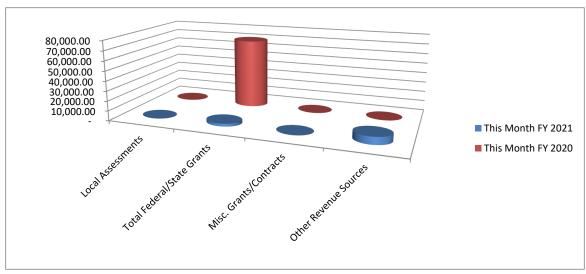
7a

## 2020 - 2021 Workplan & Budget Financial Snapshot Aug-21

#### Revenues

Local Assessments
Total Federal/State Grants
Misc. Grants/Contracts
Other Revenue Sources

#### **Monthly Revenues**



Notes: Local Assessments billed at the beginning of each quarter: October, January, April and July

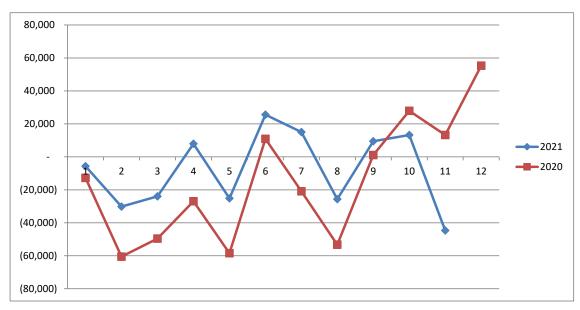
State/Federal Grants billed quarterly: LEPC, HMEP

Federal Grants billed Semi Annually: Economic Development

Misc. Grants/Contracts billed by deliverable: SQG, Interagency PO'S

Other(DRI) billed /recorded monthly as cost reimbursement

#### **Monthly Net Income (Loss)**



YTD: Net Income (\$84,128) Unaudited

# SWFRPC Detail of Reserve As of August 31, 2021

#### Cash and Cash Equivalents:

Petty Cash FineMark Operating Funds	\$ 200 102,563
Total Cash and Cash Equivalents	\$ 102,763
Investments:	
FineMark Money Market Local government Surplus Trust Fund Investment Pool (Fund A)	\$ 130,842 145,933
Total Investments	\$ 276,776
Total Reserves	\$ 379,539

## SWFRPC INCOME STATEMENT COMPARED WITH BUDGET

FOR THE ONE MONTH ENDING August 31, 2021

		Current Year to Date  Month A		Aį	FY 20-21 pproved Budget B	% Of Budget Year to Date	Budget Remaining		
			RE	VENUES					
			LOCAL A	ASSESSMENTS	;				
GLADES COUNTY		-		3,936		3,936	100%	\$	-
HENDRY COUNTY	100%	\$	-						
CITY OF FORT MYERS		-		26,361		26,361	100%		-
TOWN OF FORT MYERS BEACH INC		-		1,956		1,956	100%		-
BONITA SPRINGS		-		16,331		16,331	100%	_	_
TOTAL LOCAL ASSESSMENTS	\$	-	\$	51,593	\$	51,593	100%	\$	-
		FE	DERAL ,	STATE GRAN	TS				
DEM - LEPC 19/20		-		-		-	0%	\$	-
DEM - LEPC 20/21		-		51,300		80,000	64%	\$	28,700
DEM - HMEP 20/21		-		33,749		61,006	55%	\$	27,257
DEM - Collier Hazard Analysis 20/21		-		19,377		19,251	101%	\$	(126)
Promise Zone		-		-		-	N/A	\$	-
REDI Technical Assistance		-		-		-	N/A	\$	-
Economic Development Planning 20/22		-		35,000		70,000	50%	\$	35,000
EDA CARES Act COVID		-		76,007		-	N/A	\$	(76,007)
Food Policy Coordinator		2,846		45,191		-	N/A	\$	(45,191)
Vista Supervisor		-		11,702		15,000	78%	\$	3,298
Brownfields - EPA		-		154,986		200,000	77%	_	45,014
TOTAL FEDERAL / STATE GRANTS	\$	2,846	\$	427,312	\$	445,257	96%	\$	17,945
		MISC. GRAN	ITS / CO	NTRACTS/CO	NTRA	CTUAL			
FHERO 19/20		-		-		6,000	0%	\$	6,000
Glades SQG		-		4,500		4,500	100%	\$	-
CHNEP ABM Webpage		-		3,000		-	N/A		
Clewiston Lakefront MasterPlan		-		16,988		-	N/A		
Statewide Regional Evacuation Study		-		97,900		-	N/A		(97,900)
TOTAL MISC. GRANTS/CONTRACTS	\$	-	\$	122,388	\$	10,500	1166%	\$	(91,900)
		DRI	S/NOP	CS/MONITORI	NG				
DRI MONITORING FEES		-	\$	-	\$	-	N/A	\$	-
DRIS/NOPCS INCOME		7,527		14,448		-	N/A		
TOTAL	\$	7,527	\$	14,448	\$	-		\$	-
	Pro	gram Develo	pment	(Unsecured G	rants	/Contract)			
*Program Development (Unsecured)		-		-		214,625	100%	\$	214,625
TOTAL PROGRAM DEVELOPMENT	\$	-	\$	-	\$	214,625	\$ 214,626	\$	214,625

	Current Month		Year to Date A		FY 20-21 Approved Budget B	% Of Budget Year to Date		Budget Remaining	27 of 6
Misc. Income	-		1,100		1,000	110%	\$	(100)	
INTEREST INCOME - Money Market	22		596		1,000	60%		404	
Fund A Investment Income	 13		216		1,000	22%	_	784	
TOTAL OTHER REVENUE SOURCES	\$ 35	\$	1,912	\$	3,000	64%	\$	1,088	
Fund Balance	\$ -	\$	-						
TOTAL REVENUES	\$ 10,408	\$	617,653	\$	724,975	85%	\$	141,758	
			EXPENSES						
			SONNEL EXPENSE						
SALARIES EXPENSE	\$ 19,702	\$	222,766	\$	261,747	85%		38,981	
FICA EXPENSE	1,497		16,888		20,024	84%		3,136	
RETIREMENT EXPENSE	5,005		49,613		40,396	123%		(9,217)	
HEALTH INSURANCE EXPENSE	3,346		36,478		39,005	94%		2,527	
WORKERS COMP. EXPENSE	-		995		1,246	80%	\$	251	
UNEMPLOYMENT COMP. EXPENSE	 20 540	_	1,375		262.440	N/A		(1,375)	
TOTAL PERSONNEL EXPENSES	\$ 29,549	Þ	328,115	Ş	362,418	91%		34,303	
			ATIONAL EXPENS	ES					
CONSULTANTS	\$ 2,425	\$	11,361	\$	41,000	28%	•	29,639	
GRANT/CONSULTING EXPENSE	21,221		303,003		220,913	137%		(82,090)	
AUDIT SERVICES EXPENSE	-		26,500		24,000	110%		(2,500)	
TRAVEL EXPENSE	-		93		22,000	0%		21,907	
TELEPHONE EXPENSE	113		2,372		800	297%		(1,572)	
POSTAGE / SHIPPING EXPENSE	43		43		400	11%		357	
EQUIPMENT RENTAL EXPENSE	264		4,528		4,596	99%		. 68	
INSURANCE EXPENSE	82		6,093		5,275	116%		(818)	
REPAIR/MAINT. EXPENSE	-		-			N/A		-	
PRINTING/REPRODUCTION EXPENSE	61		1,106		1,500	74%		394	
UTILITIES	-		- (470)		2,064	0%		2,064	
ADVERTISING/LEGAL NOTICES EXP	-		(478)		800	-60% N/A		1,278	
OTHER MISC. EXPENSE	-		565		-	N/A		(565)	
BANK SERVICE CHARGES	27		193		1 000	N/A		(193)	
OFFICE SUPPLIES EXPENSE COMPUTER RELATED EXPENSE	1 220		482 17 276		1,000	48%		518 (6.276)	
DUES AND MEMBERSHIP	1,330		17,376 259		11,000 300	158% 86%		(6,376) 41	
PUBLICATION EXPENSE	-		239		300	N/A		41	
PROF. DEVELOP.	-		-		-	N/A N/A		-	
MEETINGS/EVENTS EXPENSE	- -		170		1,000	17%		830	
CAPITAL OUTLAY - OPERATIONS	-		170		1,000	N/A		-	
MOVING EXPENSE	-		-		- -	N/A N/A		-	
IVIO VIINO LAFLINOL	-		-		-	IN/A	ڔ	-	

	Current Month	Year to Date A		FY 20-21 Approved Budget B		% Of Budget Year to Date		Budget Remaining	28 of 64
LEASE LONG TERM UNCOLLECTABLE RECEIVABLES FUND BALANCE	:		:	\$	- - 631,414	N/A N/A		-	
OPERATIONAL EXP.	\$ 25,566	\$	373,667	\$	968,062	39%		(37,019)	
TOTAL OPERATIONAL EXP.				\$	968,062				
TOTAL CASH OUTLAY	\$ 55,116	\$	701,782	\$	1,330,480		\$	(2,716)	
NET INCOME (LOSS)	\$ (44,708)	\$	(84,129)	<b>-</b>					

#### SWFRPC Balance Sheet August 31, 2021

#### **ASSETS**

145,933.21 102,838.15 130,842.32 200.00 19,513.03 (61.25) (200.00)	
	399,065.46
43,026.31 (42,331.57)	
	694.74
34,713.44 0.29 65,074.00	
	99,787.73
	\$ 499,547.93
LIABILIT	TES AND CAPITAL
614.46 49,516.55 2,382.85 2,083.34 377.15 (435.13) 322.00 75.00 (1,307.82) 305.25	
	53,933.65
34,713.44 65,074.00	
	99,787.44
	153,721.09
(84,737.99) 514,000.00 693.74 (84,128.91)	
	345,826.84
	\$ 499,547.93
	102,838.15 130,842.32 200.00 19,513.03 (61.25) (200.00)  43,026.31 (42,331.57)  34,713.44 0.29 65,074.00  LIABILIT  614.46 49,516.55 2,382.85 2,083.34 377.15 (435.13) 322.00 75.00 (1,307.82) 305.25  34,713.44 65,074.00  (84,737.99) 514,000.00 693.74

Current Assets

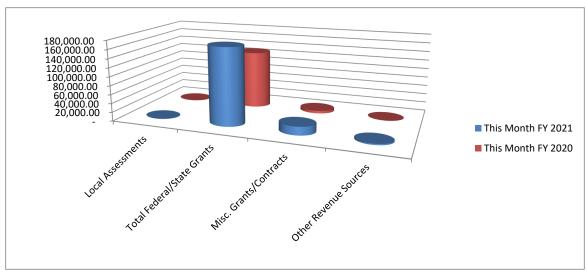
Unaudited - For Management Purposes Only

## 2020 - 2021 Workplan & Budget Financial Snapshot Sep-21

#### Revenues

Local Assessments
Total Federal/State Grants
Misc. Grants/Contracts
Other Revenue Sources

#### **Monthly Revenues**



Notes: Local Assessments billed at the beginning of each quarter: October, January, April and July

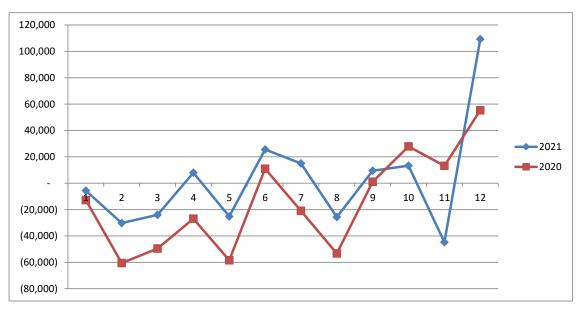
State/Federal Grants billed quarterly: LEPC, HMEP

Federal Grants billed Semi Annually: Economic Development

Misc. Grants/Contracts billed by deliverable: SQG, Interagency PO'S

Other(DRI) billed /recorded monthly as cost reimbursement

#### **Monthly Net Income (Loss)**



YTD: Net Income \$25,166 Unaudited

#### **SWFRPC**

#### Detail of Reserve As of September 30, 2021

#### Cash and Cash Equivalents:

Petty Cash FineMark Operating Funds	\$ 200 54,371
Total Cash and Cash Equivalents	\$ 54,571
Investments:	
FineMark Money Market Local government Surplus Trust Fund Investment Pool (Fund A)	\$ 130,864 145,944
Total Investments	\$ 276,808
Total Reserves	\$ 331,379

## SWFRPC INCOME STATEMENT COMPARED WITH BUDGET

FOR THE ONE MONTH ENDING September 30, 2021

		Current Month	Ye	ear to Date A	,	FY 20-21 Approved Budget B	% Of Budget Year to Date	Budget Remaining				
			R	EVENUES								
			LOCAL	ASSESSMENTS								
GLADES COUNTY		-		3,936		3,936	100%	\$	-			
HENDRY COUNTY		-		3,009		3,009	100%	\$	-			
CITY OF FORT MYERS		-		26,361		26,361	100%		-			
TOWN OF FORT MYERS BEACH INC		-		1,956		1,956	100%		-			
BONITA SPRINGS		-		16,331		16,331	100%		-			
TOTAL LOCAL ASSESSMENTS	\$	-	\$	51,593	\$	51,593	100%	\$	-			
		FE	DERAL	. / STATE GRAN	TS							
DEM - LEPC 20/21		-		51,300		80,000	64%	\$	28,700			
DEM - LEPC 21/22		9,800		9,800		-	N/A	\$	-			
DEM - HMEP 20/21		14,765		48,514		61,006	80%	\$	12,492			
DEM - Collier Hazard Analysis 20/21		-		19,377		19,251	101%	\$	(126)			
Promise Zone		-		-		-	N/A	\$	-			
REDI Technical Assistance		-		-		-	N/A	\$	-			
Economic Development Planning 20/22		35,000		70,000		70,000	100%	\$	-			
EDA CARES Act COVID		90,277		166,284		-	N/A	\$	-			
Food Policy Coordinator		4,033		49,225		-	N/A	\$	-			
Vista Supervisor		13,312		25,014		15,000	167%	\$	(10,014)			
Brownfields - EPA		5,458		160,444		200,000	80%		39,556			
TOTAL FEDERAL / STATE GRANTS	\$	172,646	\$	599,958	\$	445,257	135%	\$	70,608			
		MISC. GRAN	ITS / C	ONTRACTS/CO	NTR	ACTUAL						
FHERO 19/20		7,000		7,000		6,000	117%	\$	(1,000)			
Glades SQG		-		4,500		4,500	100%	\$	-			
CHNEP ABM Webpage		-		3,000		-	N/A	\$	-			
Clewiston Lakefront MasterPlan		12,039		29,027		-	N/A	\$	-			
Statewide Regional Evacuation Study		-		97,900		-	N/A		(97,900)			
TOTAL MISC. GRANTS/CONTRACTS	\$	19,039	\$	141,427	\$	10,500	1347%	\$	(98,900)			
		DRI	s/NOI	PCS/MONITORI	NG							
DRI MONITORING FEES		250	\$	250	\$	-	N/A	\$	-			
DRIS/NOPCS INCOME		2,383		16,831	\$	-	N/A		-			
TOTAL	\$	2,633	\$	17,081	\$	-		\$	-			
	Program Development (Unsecured Grants/Contract)											
*Program Development (Unsecured)		-		-		214,625	100%	\$	214,625			
TOTAL PROGRAM DEVELOPMENT	\$	-	\$	-	\$	214,625	\$ 214,626	\$	214,625			

		Current Month	,	Year to Date A		FY 20-21 Approved Budget B	% Of Budget Year to Date		Budget Remaining	33
Misc. Income		65		1,165		1,000	117%	\$	(165)	
INTEREST INCOME - Money Market		22		617		1,000	62%	\$	383	
Fund A Investment Income		11		227		1,000	23%	\$	773	
TOTAL OTHER REVENUE SOURCES	\$	97	\$	2,009	\$	3,000	67%	\$	991	•
Fund Balance	\$	-	\$	-						
TOTAL REVENUES	\$	194,415	\$	812,068	\$	724,975	112%	\$	187,324	1
				EXPENSES						
			PERS	ONNEL EXPENSES	S					
SALARIES EXPENSE	\$	31,524		254,290		261,747	97%	\$	7,457	
FICA EXPENSE	•	2,393	•	19,281	•	20,024	96%		743	
RETIREMENT EXPENSE		12,069		61,682		40,396	153%		(21,286)	
HEALTH INSURANCE EXPENSE		3,348		39,826		39,005	102%		(821)	
WORKERS COMP. EXPENSE		214		1,209		1,246	97%		37	
UNEMPLOYMENT COMP. EXPENSE		-		1,375		-	N/A		(1,375)	
TOTAL PERSONNEL EXPENSES	\$	49,548	\$	377,664	\$	362,418	104%		(15,246)	
		0	PERA	ATIONAL EXPENS	ES					
CONSULTANTS	\$	-	\$	11,361	\$	41,000	28%	\$	29,639	
GRANT/CONSULTING EXPENSE		33,383		336,386		220,913	152%	\$	(115,473)	
AUDIT SERVICES EXPENSE		-		26,500		24,000	110%	\$	(2,500)	
TRAVEL EXPENSE		-		93		22,000	0%	\$	21,907	
TELEPHONE EXPENSE		191		2,563		800	320%	\$	(1,763)	
POSTAGE / SHIPPING EXPENSE		-		43		400	11%	\$	357	
EQUIPMENT RENTAL EXPENSE		264		4,792		4,596	104%	\$	(196)	
INSURANCE EXPENSE		82		6,175		5,275	117%	\$	(900)	
REPAIR/MAINT. EXPENSE		-		-		-	N/A	\$	-	
PRINTING/REPRODUCTION EXPENSE		689		1,795		1,500	120%	\$	(295)	
UTILITIES		-		-		2,064	0%	\$	2,064	
ADVERTISING/LEGAL NOTICES EXP		-		(478)		800	-60%	\$	1,278	
OTHER MISC. EXPENSE		-		565		-	N/A	\$	(565)	
BANK SERVICE CHARGES		11		204		-	N/A	\$	(204)	
OFFICE SUPPLIES EXPENSE		272		754		1,000	75%		246	
COMPUTER RELATED EXPENSE		681		18,057		11,000	164%		(7,057)	
DUES AND MEMBERSHIP		-		259		300	86%		41	
PUBLICATION EXPENSE		-		-		-	N/A		-	
PROF. DEVELOP.		-		-		-	N/A		-	
									020	
MEETINGS/EVENTS EXPENSE		-		170		1,000	17%	>	830	
MEETINGS/EVENTS EXPENSE CAPITAL OUTLAY - OPERATIONS		-		170		1,000	17% N/A		830	

	Current Month	Year to Date A		FY 20-21 Approved Budget B	% Of Budget Year to Date	Budget Remaining	34 of 64
LEASE LONG TERM UNCOLLECTABLE RECEIVABLES FUND BALANCE	:	-	\$	- - 631,414	N/A N/A	-	
OPERATIONAL EXP.	\$ 35,572	\$ 409,239	\$	968,062	42%	(72,591)	
TOTAL OPERATIONAL EXP.			\$	968,062			
TOTAL CASH OUTLAY	\$ 85,120	\$ 786,902	\$	1,330,480		\$ (87,836)	
NET INCOME (LOSS)	\$ 109,295	\$ 25,166	-				

#### SWFRPC Balance Sheet September 30, 2021

#### ASSETS

Property and Equipment   Property, Furniture & Equip   A3,026.31   Accumulated Depreciation   (42,331.57)   Accumulated Depreciation   (42,331.44   ESA Deposit   0.29   Amt tb.p. for L.T.Leleve   34,713.44   ESA Deposit   0.29   Amt tb.p. for L.T.Debt-OPEB   65,074.00   Accumulated Depreciation   (42,341.14   Accumulated Depreciation   45,483.11   Accumulated Deferred Policy 3340   Accumulated Paylable   (43,483.11   Accumulated Paylable   (43,483.11   Accumulated Paylable   (43,483.11   Accumulated Paylable   (43,483.13   Accumulated Deferred Compensation Paylable   (43,483.13   Accumulated Deferred Paylable   (43,483	Current Assets Cash - Forida Prime Cash - FineMark Oper. Cash - FineMark MM Petty Cash Accounts Receivable Accounts Receivable-RC&D Misc. Cash	\$ 145,943.78 54,371.08 130,863.83 200.00 185,394.53 (61.25) (200.00)		
Property, Furniture & Equip A 3,026.31 (42,331.57)     Accumulated Depreciation (42,331.57)     Total Property and Equipment 694.74     Other Assets Amount t.b.p. for L.T.LLeave FSA Deposit 0.29	Total Current Assets			516,511.97
Other Assets         34,713.44           FSA Deposit         0.29           Amt t.b.p. for L.T.Debt-OPEB         65,074.00           Total Other Assets         99,787.73           Total Assets         \$ 616,994.44           Current Liabilities         \$ 616,994.44           Accounts Payable         \$ 7,609.12           Deferred Food Policy 3340         45,483.11           Deferred PalmerR XIV NOPC_5359         2,083.34           Accrued Salary         7,624.92           FICA Taxes Payable         377.15           Federal W/H Tax Payable         (435.13)           United way Payable         322.00           Deferred Compensation Payable         (25.00)           FSA Payable         (1,259.72)           LEPC Contingency Fund         305.25           Total Current Liabilities         62,085.04           Long-Term Liabilities         45,074.00           Total Long-Term Liabilities         99,787.44           Total Long-Term Liabilities         99,787.44           Total Labilities         161,872.48           Capital         514,000.00           FB-Non-Spendable/Fixed Assets         693.74           Net Income         25,166.21           Total Capital         4	Property, Furniture & Equip			
Amount t.b.p. for L.T.LLeave FSA Deposit Amt t.b.p. for L.T.Debt-OPEB  Total Other Assets  Total Assets  \$ 99,787.73  Total Assets  \$ 616,994.44   LIABILITIES AND CAPITAL  Current Liabilities Accounts Payable Deferred Food Policy 3340 Deferred PalmerR XIV NOPC_5359 Accrued Salary FICA Taxes Payable United way Payable United way Payable United way Payable Deferred Compensation Payable FSA Payable LEPC Contingency Fund  Long-Term Liabilities Accrued Annual Leave Long Term Debt - OPEB  Total Long-Term Liabilities  Capital Fund Balance-Unassigned FSH Non-Spendable/Fixed Assets Net Income  Total Capital  Total Capital  Total Capital  Total Capital  Total Capital  Total Capital  Amount 1.299 A,713.44 A,713.44 B,713.44	Total Property and Equipment			694.74
Current Liabilities	Amount t.b.p. for L.T.LLeave FSA Deposit	0.29		
Current Liabilities	Total Other Assets		_	99,787.73
Current Liabilities         \$ 7,609.12           Deferred Pood Policy_3340         45,483.11           Deferred PalmerR XIV NOPC_5359         2,083.34           Accrued Salary         7,624.92           FICA Taxes Payable         377.15           Federal W/H Tax Payable         (435.13)           United way Payable         (25.00)           Deferred Compensation Payable         (25.00)           FSA Payable         (1,259.72)           LEPC Contingency Fund         305.25           Total Current Liabilities         62,085.04           Long-Term Liabilities         34,713.44           Long Term Debt - OPEB         65,074.00           Total Liabilities         99,787.44           Total Liabilities         99,787.44           Capital         (84,737.99)           Fund Balance-Unassigned         (84,737.99)           Fund Balance-Assigned         514,000.00           FB-Non-Spendable/Fixed Assets         693.74           Net Income         25,166.21           Total Capital         455,121.96	Total Assets		\$	616,994.44
Accounts Payable       \$ 7,609.12         Deferred Food Policy_3340       45,483.11         Deferred PalmerR XIV NOPC_5359       2,083.34         Accrued Salary       7,624.92         FICA Taxes Payable       377.15         Federal W/H Tax Payable       (435.13)         United way Payable       322.00         Deferred Compensation Payable       (25.00)         FSA Payable       (1,259.72)         LEPC Contingency Fund       305.25         Total Current Liabilities         Accrued Annual Leave       34,713.44         Long Term Liabilities       45,483.11         Total Long-Term Liabilities       99,787.44         Total Liabilities       161,872.48         Capital       (84,737.99)         Fund Balance-Unassigned       (84,737.99)         Fund Balance-Assigned       514,000.00         FB-Non-Spendable/Fixed Assets       693.74         Net Income       25,166.21         Total Capital       455,121.96	Command Linkilisian	LIABILIT	TES A	AND CAPITAL
Long-Term Liabilities Accrued Annual Leave Long Term Debt - OPEB  Total Long-Term Liabilities  Total Liabilities  Capital Fund Balance-Unassigned Fund Balance-Assigned FB-Non-Spendable/Fixed Assets Net Income  Total Capital  455,121.96	Accounts Payable Deferred Food Policy_3340 Deferred PalmerR XIV NOPC_5359 Accrued Salary FICA Taxes Payable Federal W/H Tax Payable United way Payable Deferred Compensation Payable FSA Payable	\$ 45,483.11 2,083.34 7,624.92 377.15 (435.13) 322.00 (25.00) (1,259.72)		
Accrued Annual Leave       34,713.44         Long Term Debt - OPEB       65,074.00         Total Long-Term Liabilities       99,787.44         Total Liabilities       161,872.48         Capital       (84,737.99)         Fund Balance-Unassigned       (84,737.99)         Fund Balance-Assigned       514,000.00         FB-Non-Spendable/Fixed Assets       693.74         Net Income       25,166.21         Total Capital       455,121.96	Total Current Liabilities			62,085.04
Total Liabilities 161,872.48  Capital Fund Balance-Unassigned (84,737.99) Fund Balance-Assigned 514,000.00 FB-Non-Spendable/Fixed Assets 693.74 Net Income 25,166.21  Total Capital 455,121.96	Accrued Annual Leave			
Capital       (84,737.99)         Fund Balance-Unassigned       514,000.00         FB-Non-Spendable/Fixed Assets       693.74         Net Income       25,166.21         Total Capital       455,121.96	Total Long-Term Liabilities		_	99,787.44
Fund Balance-Unassigned       (84,737.99)         Fund Balance-Assigned       514,000.00         FB-Non-Spendable/Fixed Assets       693.74         Net Income       25,166.21         Total Capital       455,121.96	Total Liabilities			161,872.48
	Fund Balance-Unassigned Fund Balance-Assigned FB-Non-Spendable/Fixed Assets	514,000.00 693.74		
Total Liabilities & Capital \$ 616,994.44	Total Capital			455,121.96
	Total Liabilities & Capital		\$	616,994.44

Unaudited - For Management Purposes Only

\_\_\_\_\_Agenda
Item

7b

FY 20-21 Fiscal Year End Budget Amendment

7b

7b

# **Southwest Florida Regional Planning Council OCTOBER 1, 2020 TO SEPTEMBER 30, 2021**

Final Amendment to 2020-2021 Approved Budget

	Adopted TV	Droposed	SWFRPC General	Proposed Budget
Revenues	Adopted FY	Proposed		Amendment FY
	2021 Budget	Changes	Fund	2021
Assessments	\$51,593		\$51,593	\$51,593
Secured Federal/State Grants	445,257	154,701	\$ 599,958	599,958
Secured Contractual	10,500	148,008	\$ 158,508	158,508
Interest/Misc	3,000	(991)	\$ 2,009	2,009
Reserves (estimate)	214,625	(214,625)	\$ -	-
*Fund Balance From Audit YE 9/30/20	854,470	(425,593)	428,877	428,877
Total Income (Revenue)	\$1,579,445	\$ (338,500)	\$1,240,945	\$1,240,945
	Expenditure	s (Expenses)		
Direct:				
Salaries (A)	\$261,747	(7,457)	\$254,290	\$254,290
FICA	20,024	(743)	\$19,281	19,281
Unemployment	-	1,375	\$1,375	1,375
Workers Compensation	1,246	(37)	\$1,209	1,209
Retirement	40,396	21,286	\$61,682	61,682
Health Insurance (B)	39,005	821	\$39,826	39,826
Total Personnel Expenses	\$362,418	\$ 15,245	\$ 377,663	\$ 377,663
		· · · · · · · · · · · · · · · · · · ·	Ţ 011 <b>/</b> 000	7 311/000
	Expe			
Consultants (C)	41,000	(29,639)	11,361	\$11,361
Grant/Consulting - Contractual (D)	220,913	115,473	336,386	336,386
Audit Fees	24,000	2,500	26,500	26,500
Travel	22,000	(21,907)	93	93
Telephone	800	1,763	2,563	2,563
Postage	400	(357)	43	43
Equipment Rental <b>(E)</b>	4,596	196	4,792	\$4,792
Insurance (F)	5,275	900	6,175	6,175
Repair/Maint. (Tech/Equip)	-	-	-	-
Printing/Reproduction	1,500	295	1,795	1,795
Utilities (Elec/Internet)	2,064	(2,064)	-	-
Advertising	800	(1,278)	(478)	(478)
Other Miscellaneous	-	565	565	\$565
Bank Service Charges	-	204	204	204
Office Supplies	1,000	(246)	754	754
Computer Related Expenses (G)	11,000	7,057	18,057	18,057
Dues and Memberships (H)	300	(41)	259	259
Publications	-	-	-	-
Professional Development	-	-	-	-
Meetings/Events	1,000	(830)	170	170
Capital Outlay-Operations	-		-	-
Lease Long Term	-		-	-
*Fund Balance From Audit YE 9/30/20	854,470	(425,593)	428,877	428,877
Operational Expense	\$ 1,191,118	(353,002)	\$ 838,116	\$838,116
Total Cash Outlays	\$ 1,553,536	(337,757)	1,215,779	1,215,779
Net Income/Loss	\$ 25,909	\$ (743)	\$ 25,166	\$ 25,166

<sup>\*</sup>Fund Balance from Audit YE 9/30/20 (FY19/20) - included in this fund is the investments, operating funds and net of all assets and liabilities as of 9/30/20.

<sup>\*\*</sup>Fund Balance from Audit YE 9/30/20 (FY19/20) is \$428,877 - per page 9 of the audit report.

*** The Council approved by resolution on 4/21/16 to include investments in the budget. Investments consist of Money Market and							
Government Pool. The balance will increase ove	r time as interest a	ccrues.					
	Adopted FY	Proposed		SWFRPC General	Proposed Budget		
	2021 Budget	Changes		Fund	Amendment		
Investments as of 9/30/21	214,625	62,183		\$ 276,808	\$ 276,808		

# SWFRPC INCOME STATEMENT COMPARED WITH BUDGET

FOR THE ONE MONTH ENDING Septmber 30, 2021

	Current Month	Yea	ar to Date A VENUES	FY 20-21 Proposed Budget Al B	% Of Budget M Year to Date	Budget Remainin	
			ASSESSMENTS				
GLADES COUNTY HENDRY COUNTY		- -	3,936 3,009	3,9 3,0		•	
CITY OF FORT MYERS TOWN OF FORT MYERS BEACH INC		-	26,361 1,956	26,3 1,9		•	-
BONITA SPRINGS	\$ -	-	16,331	16,3			-
TOTAL LOCAL ASSESSMENTS	\$ -	\$	51,593	•	93 100%	Ş	-
<u>.</u>		FEDERAL /	STATE GRAN				
DEM - LEPC 20/21		-	51,300	51,3		•	-
DEM - LEPC 21/22		-	9,800	9,8		•	-
DEM - HMEP 20/21		-	48,514	48,5		•	-
DEM - Collier Hazard Analysis 20/21		-	19,377	19,3		•	-
Promise Zone		-	-		- N/A	•	-
REDI Technical Assistance		-	70,000	70,0	- N/A 00 100%		-
Economic Development Planning 20/22 EDA CARES Act COVID		-		70,0 166,2		•	-
Food Policy Coordinator		-		49,2		•	-
Vista Supervisor		- 49,225 - 25,014		25,0		•	_
Brownfields - EPA		_	160,444	160,4			
TOTAL FEDERAL / STATE GRANTS	\$ -	\$	599,958			•	-
	MISC. GR	ANTS / CO	NTRACTS/CO	NTRACTUAL			
FHERO 20/21		-	7,000	7,0	00 100%	\$	-
Glades SQG		-	4,500	4,5		•	-
CHNEP ABM Webpage		-	3,000	3,0		\$	-
Clewiston Lakefront MasterPlan		-	29,027	29,0	27 100%	\$	-
Statewide Regional Evacuation Study		-	97,900	97,9	00 100%	\$	-
TOTAL MISC. GRANTS/CONTRACTS	\$ -	\$	141,427	\$ 141,4	27 100%	\$	-
		DRIS/NOPO	CS/MONITORI	NG			
DRI MONITORING FEES		- \$	250		50 100%	\$	-
DRIS/NOPCS INCOME		<u>-</u>	16,831	16,8	31 100%		
TOTAL	\$ -	\$	17,081	\$ 17,0	81	\$	-
	Program Dev	elopment	(Unsecured G	rants/Contract)			
*Program Development (Unsecured)		-	-		- 100%	\$	-
TOTAL PROGRAM DEVELOPMENT	\$ -	\$	-	\$ -	\$ -	\$	-

30		O 4
Κu	$\alpha$	h/4

	Curre	nt	Ye	ar to Date		FY 20-21	% Of Budget		Budget
	Mon	th		Α	Prop	osed Budget Am B	Year to Date	R	emaining
Misc. Income		-		1,165		1,165	100%	\$	-
INTEREST INCOME - Money Market		-		617		617	100%		-
Fund A Investment Income		-		227		227	100%	\$	-
TOTAL OTHER REVENUE SOURCES	\$	-	\$	2,009	\$	2,009	100%	\$	-
Fund Balance	\$	-	\$	-					
TOTAL REVENUES	\$	-	\$	812,068	\$	812,068	100%	\$	(0)
			E	KPENSES					
SALARIES EXPENSE	\$		PERSON \$	NNEL EXPENSE 254,290		254 200	100%	ć	
FICA EXPENSE	Ş	-	ş	19,281	Ş	254,290 19,281	100%	•	-
RETIREMENT EXPENSE		-		61,682		61,682	100%		-
HEALTH INSURANCE EXPENSE		_		39,826		39,826	100%		_
WORKERS COMP. EXPENSE		_		1,209		1,209	100%		-
UNEMPLOYMENT COMP. EXPENSE		-		1,375		1,375	100%		-
TOTAL PERSONNEL EXPENSES	\$	-	\$	377,664	\$	377,663	100%		0
		O	PERATI	ONAL EXPENS	ES				
CONSULTANTS	\$	-	\$	11,361	\$	11,361	100%	•	-
GRANT/CONSULTING EXPENSE		-		336,386		336,386	100%	•	-
AUDIT SERVICES EXPENSE		-		26,500		26,500	100%		-
TRAVEL EXPENSE		-		93		93	100%		-
TELEPHONE EXPENSE		-		2,563		2,563	100%		-
POSTAGE / SHIPPING EXPENSE		-		43		43	101%		-
EQUIPMENT RENTAL EXPENSE		-		4,792		4,792	100%		-
INSURANCE EXPENSE		-		6,175		6,175	100%		-
REPAIR/MAINT. EXPENSE		-		-		- 4 705	N/A		-
PRINTING/REPRODUCTION EXPENSE		-		1,795		1,795	100%		-
UTILITIES		-		- (470)		-	N/A	\$ ¢	-
ADVERTISING/LEGAL NOTICES EXP		-		(478)		-	N/A	\$ ¢	-
OTHER MISC. EXPENSE BANK SERVICE CHARGES		-		565		565 204	N/A		-
OFFICE SUPPLIES EXPENSE		-		204 754		204 754	N/A 100%		-
COMPUTER RELATED EXPENSE		-					100%		-
DUES AND MEMBERSHIP		-		18,057 259		18,057 259	100%		-
PUBLICATION EXPENSE		_		-		233	N/A		_
PROF. DEVELOP.		_		_		_	N/A		_
MEETINGS/EVENTS EXPENSE		_		170		170	100%		- -
CAPITAL OUTLAY - OPERATIONS		_		-		-	N/A		_
MOVING EXPENSE							N/A		

	Current Month		Year to Date A	Pr	FY 20-21 oposed Budget Am B	% Of Budget Year to Date	Budget Remaining	40 of 64
LEASE LONG TERM UNCOLLECTABLE RECEIVABLES FUND BALANCE		-	-		- - 631,414	N/A N/A		
OPERATIONAL EXP.	\$	- :	409,239	\$	1,041,131	39%		0
TOTAL OPERATIONAL EXP.				\$	1,041,131			
TOTAL CASH OUTLAY	\$	- :	\$ 786,902	\$	1,418,794		\$	0
NET INCOME (LOSS)	\$	- 5	25,166	_				

 Agenda
Item

8

Director's Report

8

8

P: 844-988-8244| www.swfrpc.org

# **EXECUTIVE DIRECTOR'S REPORT**: November 18, 2021

#### **Mission Statement:**

To work together across neighboring communities to consistently protect and improve the unique and relatively unspoiled character of the physical, economic and social worlds we share...for the benefit of our future aenerations.

# 1. Management / Operations

- a. Budget Amendments FY 20-21
  - The unaudited net income Fiscal Year 20-21 is \$25,166 and we still have a total of \$276,808 in the Prime and Money Market accounts
- b. 2021-2022 Budget
  - New Revenues since FY 20-21 Budget was adopted
    - ➤ USDA Regional Food System Partnership Program awarded \$643,500. Collier Blue Zone matched the grant with \$108,926.25 Total Project: \$752,426.25 for launching the Southwest Florida Fresh: Choose Local Chose Fresh Brand

# 2. Resource Development and Capacity Building

- New Brownfield Grant to be submitted
- Update on EDA Cares Act, Economic Recovery
  - Build Back Better Regional Challenge Application submitted for \$460,000 to Develop an Inland Port System in Rural Southern Florida
- Update on Resiliency Strategy for Local Food Systems
- SWFRPC New Information
  - New Address: P.O. Box 60933, Ft. Myers FL, 33906
  - Phone: 844-988-8244
- Promise Zone Grants (as of March 5, 2021) See Attached Document
  - Awarded: \$4,206,324.25
     Pending: \$16,877,565
     Denied: \$9,538,163.46
     Underdevelopment: NA
- FRCA Monthly Report (Information Only)

# 3. First Quarter: October 2021 - December 2021

• 2020 - 2021 RPC Meeting schedule

8a

New Revenues

8a

8a

8b

**EDA CARES Act Economic Recovery** 

8b

8b

8c

Resiliency Strategy for Local Food Systems

8c

8c

8d

New Brownfield Grant to be

Submitted

8d

8d

8e

**Promise Zone Grants** 

8e

8e

#### **Grants in Promise Zone**

### October 5, 2021

- 1. Awarded (8/17/17): \$30,000- DEO 2018 Agriculture Sustainability for small to mid-sized growers in Promise Zone. Awarded to the SWFRPC
- 2. Awarded (2019) \$24,000 to Lee County Housing Development Corp. for Comprehensive Housing Counseling to residents including Immokalee residents from HUD.
- 3. Awarded (5/7/2018): \$30,000 DEO for food safety plans for small to mld-sized growers. Awarded to the SWFRPC
- 4. Awarded (8/08/18): \$206,545 EDA Disaster Supplemental for Development of new markets for small to mid-sized growers, branding and marketing campaign. Awarded to the SWFRPC
- 5. Awarded (4/25/18): \$600,000 EPA Brownfield assessment grant in Promise Zone. Awarded to the SWFRPC
- 6. Awarded \$24,921 HUD Comprehensive Housing Counseling Grant to the Home Ownership Resource Center of Lee County
- 7. Awarded \$1.4 Million to the National association of Latino Community Asset Builders from HUD Rural Capacity Building Community Development and Affordable Housing Program. Nonprofits and local governments can apply for technical assistance and loan funding for community and economic development projects as well as assistance with affordable housing development projects
- 8. Awarded \$100,000 over 2 years for a Food Policy Council Coordinator from NAco
- 9. Awarded (submitted 2/3/2020; awarded 7/2/2020) \$125,000 Legal Aid Society The Education & Outreach Initiative (EOI) Project General Component will explain to the general public and local housing providers what "equal opportunity in housing" means and what housing providers need to do to comply with the Fair Housing Act. All services will be provided and available to residents of the FHIP service area which includes Hendry, Martin, Okeechobee, Palm Beach, and St. Lucie Counties. Grant period June 1, 2021 to May 31, 2022.
- 10. Awarded: (7/21/2020) \$400,000 EDA CARES ACT Invited for Regional Disaster Economic Recovery Coordinator to evaluate the Impacts of COVID 19 on the region and develop a recovery and resilience plan for the region.

- 11. Awarded: (4/7/2020) \$175,000 requested but \$160,432 was awarded Clewiston Water from Master Plan from Florida Fish and Wildlife Conservation Commission Boating Improvement Program.
- 12. Awarded: \$350,000 An application was submitted in partnership with the University of Florida IFAS to the Department of Economic Opportunity CDBG-Mitigation Planning program requesting \$390,000 to develop a Resiliency Strategy for Local Food Systems in Southwest Florida. (Deadline 7/30/2020)
- 13. Awarded: \$3000 grant from CHNEP for Rebekah Harp to do the design work for their calendar
- 14. Awarded: SWFRPC, IFAS, Blue Zones, TREC submitted a \$752,426.25 USDA Regional Food System Partnerships Program grant to implement the trademarked SWFL Fresh Choose Local Choose Fresh regional brand to showcase SWFL food producers and their products through multiple marketing platforms. The brand will support the development of new markets for farmers, increase public knowledge of healthy, local food sources, and connect food producers to consumers. The Collier County Blue Zones provided a 16.9% match of \$108,926.25.
- 15. Pending: \$460,000 EDA ARPA BBBRC for Phase I: Developing an Inland Port system in Rural Southern Florida.
- 16. Pending: 10/14/201 The Affordable Homeownership Foundation, Inc. submitted a grant for housing counseling to HUD
- 17. Pending (10/14/2021) Lee County Housing Development Corp. submitted a grant to HUD for Comprehensive Housing Counseling to residents including Immokalee residents.
- 18. Pending: DRI-RR, Inc., a non-profit dedicated to providing rural communities with the skills and knowledge needed to revitalize submitted a grand to USDA Rural Business Development Grant Program in cooperation with Florida Main Street to offer services to four Florida communities, one of which is LaBelle, in order to provide each community with a Development Readiness Initiative (DRI) training and a Revitalization Roadmap at no cost to them.
- 19. Pending: (3/2021) \$11,000 The DRI training is a day-long on-site training created to help communities understand how COVID-19 has impacted their community and identify the available resources that each community can leverage. Through this training, the community will be able to identify a strategy for the creation of a locally-based economy that will support the quality of life necessary to retain families and professionals. Our end

goal is to provide each community with the training and tools necessary to become proactive with private development, encouraging the right types of development and attracting necessary services. Additionally, the training will help identify what is necessary to master the Duration, Intensity, Rate, and Timing (DIRT) of development, utilizing private development to fulfill necessary and desired community amenities or services. Furthermore, the Revitalization Roadmap is a hybrid downtown and strategic plan, offering a set of implementable recommendations that will catalyze downtown revitalization. The final product is graphically rich and broken down into similar groups like the National Main Street Center's four-step approach to revitalization. The overall roadmap process will encourage the unification of residents' voices and rally support for improvements by all residents.

- 20. Pending (9/13/2021) \$13,874,000 Prepared and submitted an application for the City of Clewiston for the DEO CDBG- MIT- GIP Round II to make upgrades to the City's wastewater treatment facility and expand the WWTP capacity. Facility upgrades will include the installation of a new 300kw generator, the installation of bypass pumps, and the planning and installation of a new pump station. The Southwest Florida Regional Planning Council will provide administrative services that will include reporting, grant management, closeout, contract and deliverable monitoring, and distribution of funds.
- 21. Pending: Submitted:(9/14/2021) \$2,067,935 Prepared and submitted and an application to the Florida Department of Economic Opportunity Rebuild Florida CDBG-Mit-GIP Round II for the City of Clewiston to replace transmission line insulators and overhead ground wires to increase the City's energy resiliency in the event of a major storm. The Southwest Florida Regional Planning Council will provide administrative services that will include reporting, grant management, closeout, contract and deliverable monitoring, and distribution of funds.
- 22. Pending (6/4/2020) \$125,000 request by Legal Aid Society of Palm Beach County, Inc for Hendry County from the Fair Housing Initiatives Program Education and Outreach initiative through HUD. ("The Fair Housing Project at Legal Aid is applying for an Education & Outreach Grant from HUD for the fiscal year 2022-23 in the amount of \$125,000.")
- 23. Pending: 9/25/2020 to the National association of Latino Community Asset Builders from HUD Rural Capacity Building Community Development and Affordable Housing Program. Nonprofits and local governments can apply for technical assistance and loan funding for community and economic development projects as well as assistance with affordable housing development projects.
- 24. Denied (6/17/19) \$1,000,000: Perkins Innovation and Modernization Grant program for Collier County Schools. The project title is Professional Careers in the New Economy (PCNE). PCNE will focus on two of CCPS's highest-need schools: Immokalee Middle and Immokalee High schools. The goal of the project is to better prepare students for success in the workforce.

- 25. Denied (6/25/2019) Housing Authority of the City of Ft. Myers. The grant will provide funds for housing counseling advise to tenants and homeowners with respect to property maintenance, financial management and literacy.
- 26. Denied (6/4/2019) Goodwill Industries for The SWFL MicroEnterprise Institute will (if funding is secured through the SBA Program for Investment in Microentrepreneurs grant) counsel and provide training for approximately 150 180 participants in ten twelve courses delivered to residents of Lee, Charlotte, Hendry, Glades and Collier counties.
- 27. Denied (5/30/2019) Seminole Trible of Florida If awarded this grant through the HUD IHGB program, the Native Learning Center will be providing technical assistance and training to all Native American Housing Authorities including the Mikasuki and any other resident Tribes within your region.
- 28. Denied (6/26/2019) HUD Comprehensive Housing Counseling Grant to the Affordable Homeownership Foundation Inc.
- 29. Denied (6/26.2020) \$176,000; FL Dept of Ag & Consumer Services Southwest Florida Fresh-Specialty Crop grant program for funding to market the "SWFL Fresh" brand.
- 30. Denied (3/2/2020) \$1,455,815 Building Resilient Kid: SAMHSA for Media campaign to address underaged alcohol, marijuana and substance/opioid use.
- 31. Denied: (6/5/20) \$45,921.46 DEO Community Planning Technical assistance Grant for a septic to sewer conversion study
- 32. Denied (4/24/2020) \$425,000 request by Legal Aid Society of Palm Beach County, Inc for Hendry County from the Fair Housing Initiatives Program Education and Outreach initiative (\$125,000) and Private Enforcement Initiative Multi-Year Funding Component(\$300,000) to teach and disseminate information on Fair Housing
- 33. Denied: 4/1/2021 CDC Addiction and Recovery Grant for Media Campaign to prevent kids from first time use. In partnership with Drug Free Lee and Drug Free Collier: \$50,000
- 34. Denied: \$45,000 submitted to DEO for Community Planning Technical Assistance Grant (CPTA) for a strategic Plan for upgrades to Ortona Indian Mound Park in Glades County.
- 35. Denied: Submitted:(6/30/2020) \$143,306 Prepared and submitted and an application to the Florida Department of Economic Opportunity Rebuild Florida CDBG-Mitigation Critical Facility Hardening Program for the City of Clewiston to replace transmission line insulators and overhead ground wires to increase the City's energy resiliency in the event of a major storm. The Southwest Florida Regional Planning Council will provide

administrative services that will include reporting, grant management, closeout, contract and deliverable monitoring, and distribution of funds.

- 36. Denied: CDBG-MIT GIP Program The SWFRPC prepared an application for the City of Clewiston to apply to the Florida Department of Economic Opportunity Rebuild Florida General Infrastructure Program to storm harden portions of its transmission and distribution lines, therefore increasing energy resiliency in the community. The City will be requesting \$682,000 in funding from the program.
- 37. Denied: Submitted (6/30/2020) \$3,141,031, Prepared and submitted an application for the City of Clewiston for the DEO CDBG-DR Infrastructure Repair Program Cycle 2 to make upgrades to the City's wastewater treatment facility. Facility upgrades will include the installation of a new 300kw generator, the installation of bypass pumps, and the planning and installation of a new pump station. The Southwest Florida Regional Planning Council will provide administrative services that will include reporting, grant management, closeout, contract and deliverable monitoring, and distribution of funds.
- Pending: 2/2021 FL Dept. Of Agriculture- Specialty Crop, SWFL Fresh Choose Local Choose Fresh Marketing Project requesting \$207,000.
   39.

\_\_\_\_\_\_

Awarded: \$4,206,324.25

Pending: \$16,877,565

Denied: \$9,538,163.46

Underdevelopment: NA

8f

Issues of Focus for 2022

**SWFRPC** Quarterly Meetings

8f

8f

8g

Location of SWFRPC Quarterly

Meetings

8g

8g

# NEW MEETING SCHEDULE FY 21-22

18

**NOVEMBER** 

2021

 Workshop to determine items to be address for the year 2022 20

**JANUARY** 

2022

- Election of Officers
- Speaker on subject determined at workshop

17

MARCH

2022

 Speaker on subject determined at workshop 16

JUNE

2022

- Audit Report
- Budget & Workplan
- Speaker on subject determined at workshop

15

SEPTEMBER

2022

• Host Major Event

8h

FRCA October 2021 Report

8h

8h



Apalachee • Central Florida East Central Florida • Emerald Coast North Central Florida • Northeast Florida • South Florida Southwest Florida • Tampa Bay • Treasure Coast

# **MONTHLY ACTIVITY REPORT: October 2021**

# RESOURCE DEVELOPMENT, CAPACITY BUILDING and OUTREACH

- Organized articles and distributed the September 2021 Florida Regional Councils Association (FRCA) Newsletter, FRCA Forward.
- Maintained and updated the FRCA website: www.flregionalcouncils.org.
- Updated the email lists and maintained the email listserv for approximately 2,575 individuals who receive the *FRCA Forward* newsletter.
- To enhance partnerships and strengthen the relationship between regional planning councils and their state and federal partners, organized, participated in or attended the following meetings and conferences and shared information:
  - o Economic Development Planners Coordination Call
  - o Coordination meetings with resiliency collaboratives statewide, and
  - o Office of Economic and Demographic Research.

# **ASSOCIATION MANAGEMENT**

- Organized and hosted the October Executive Directors Advisory Council (EDAC) meeting.
- Organized upcoming EDAC Retreat and Winter 2022 Policy Board Meeting.
- Assisted with initial development of the FRCA 2021 Annual Report.
- Began preparations for the next FRCA Partners Meeting scheduled for December 10, 2021.
- Distributed grant opportunities and information of interest from local, state and national organizations.

9

**SWFRPC** Committee Reports

9

9

9a

**Executive Committee** 

9a

9a

9b

Quality of Life & Safety Committee

9b

9b

10

10

**New Business** 

11

11

State Agency Comments/
Reports

12

12

**Council Member Comments** 

13

13

Adjourn